

# **Monongalia County Schools**

Grades 6-12 Fall 2022





### **Summary**

Results	Benchmark
E00/	• • • • •
	20th 20th percentile compared to
<b>4</b> 5	20th - 39th percentile compared to others nationally
since last survey	
<b>F3</b> 0/	
53%	011 4011 111
<b>^2</b>	Oth - 19th percentile compared to others nationally
since last survey	,
	58%  58  51  53%  53%  52

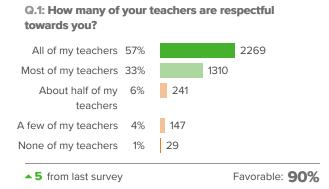
4,000 responses



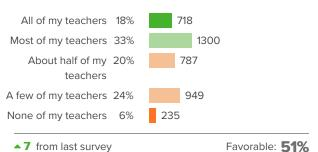
### **Teacher-Student Relationships**



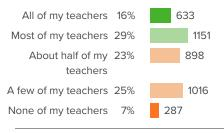
How did people respond?



# Q.2: If you walked into class upset, how many of your teachers would be concerned?

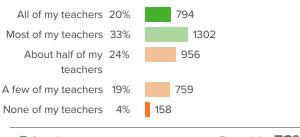


Q.3: If you came back to visit class three years from now, how many of your teachers would be excited to see you?



▲3 from last survey Favorable: **45%** 

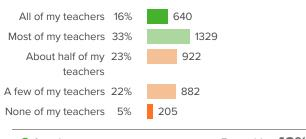
Q.4: When your teachers ask how you are doing, how many of them are really interested in your answer?



▲ 5 from last survey Favorable: **53%** 



# Q.5: How many of your teachers would you be excited to have again in the future?



2 from last survey

Favorable: 49%



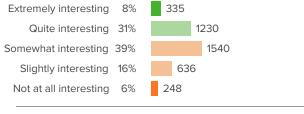


### **Valuing of School**

Your average Change since last survey 4,000 responses

How did people respond?

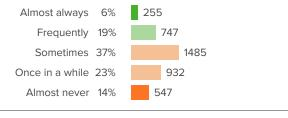
#### Q.1: How interesting do you find the things you learn in your classes?



▲ 2 from last survey

Favorable: 39%

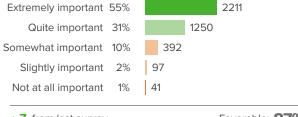
#### Q.2: How often do you use ideas from school in your daily life?



▼1 from last survey

Favorable: 25%

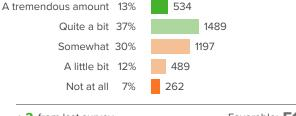
#### Q.3: How important is it to you to do well in your classes?



▲ 7 from last survey

Favorable: 87%

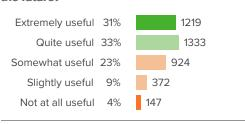
#### Q.4: How much do you see yourself as someone who appreciates school?



▲ 2 from last survey

Favorable: 51%

#### Q.5: How useful do you think school will be to you in the future?



3 from last survey

Favorable: 64%